

くらしを楽しく、美しく。

••• sanwa company

BRAND PROMISE

sanwacompany Brand ensure "A Space that continues to Inspire"





| 1. Company Introduction | ▶ 5~10 |
|--------------------------|----------|
| 2. System Kitchen | ► 11~48 |
| 3. Compact Kitchen | ► 49~68 |
| 4. Vanity- Washbowl | ► 69~97 |
| 5. Bath – Door - Storage | ▶ 98~121 |

Company Introduction

Founded in 1979, in Osaka, Japan, sanwacompany is a Japanese housing equipment and building materials company with an in-house design team and an ecommerce website.


We provide a variety of household appliances for personalizing your space, such as kitchens, washbasins, baths, fixtures, and exterior housing materials as well as building materials such as tiles, bricks, flooring, natural stones, and glass.

sanwacompany's original products are developed around the design concept of "minimalism" have a high international reputation and have garnered numerous design awards.

- Company name: sanwacompany ltd.
- Address: 21F, 19-19, Chayamachi Kita-Ku, Osaka, 530-0013, Japan
- **Founded:** August 22, 1979
- Website: https://info.sanwacompany.co.jp/en/



Company Introduction




Strength 1

Internationally Recognized Design

Sophisticated design products are essential to provide a stylish space. Our in-house products that are developed around the design concept of "minimalism" have a high international reputation and have garnered numerous design awards. This includes the "Salone del Mobile. Milano Award" at the Milano Salone International Furniture Fair in 2018, where **sanwa**company was honored to be the first Asian company to receive the award.

Company Introduction

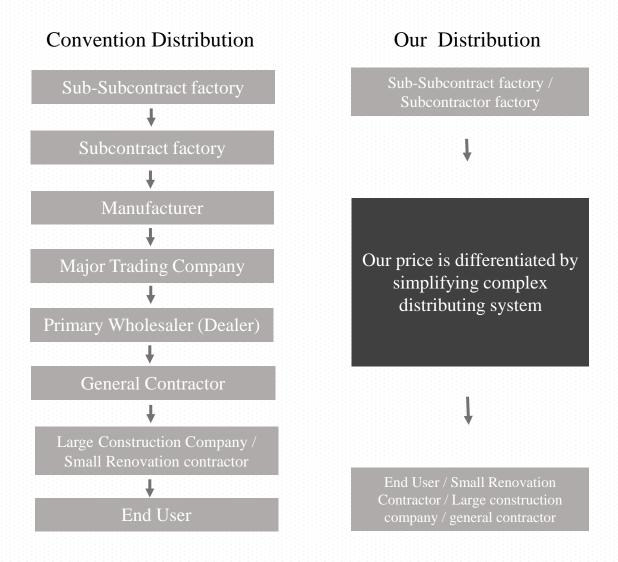


Strength 2

Variety of Products for Total Coordination of Your Space

sanwacompany offers a wide selection of products for personalizing your space, many of which are rarely seen in typical houses built for sale. Our main lines are modular kitchens, washbasins, baths, and other products all developed in-house, as well as products selected from manufacturers all over the world to be sold exclusively through **sanwa**company.

Company Introduction



Especially in Japan

Strength 3:

Innovating the Industry with "One Price" for All Customers

We have defied conventions of the general building industry by offering products at the same price under the same conditions regardless of who purchases them, bypassing intermediaries that increase costs.

By simplifying the complicated distribution process, we eliminate the ambiguity in sales price, offer easy-to-understand pricing and reasonably process high-quality products.

Company Introduction

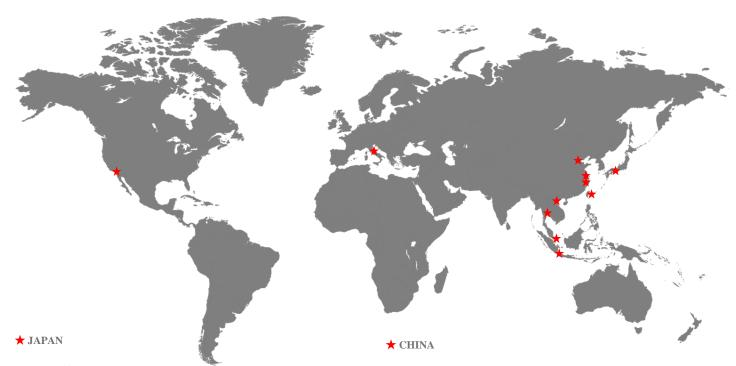






Exhibition at Milano Salone

The largest international furniture trade fair in the world, "Salone del Mobile Milano" is held in Milan, Italy. This event not only enhanced our brand value but also provided a trigger for expanding our overseas business. **sanwa**company exhibited at a biannual event "EuroCucina" (International Kitchen Exhibition) in this fair in 2016 and subsequent 2018, presenting sanwacompany brand to the world.



Head Office sanwacompany ltd.

Address:

19-19-21F, Chayamachi Kita-Ku, Osaka, 530-0013, Japan

Website: https://info.sanwacompany.co.jp/en/

Mail: global@sanwacompany.co.jp

★ INDONESIA

Distributor

PT.HOU-TECH TRADING

Tel: +62 813 3456 7412

Address: RUKAN GOLF ISLAND BLOK I

NO.2 Jalan Pulau Maju Besama Pantai, Indah Kapuk Penjaringan,

Jakarta Utama, DKI Jakarta 14470 Mail: saktyrajasa@gmail.com

★ TAIWAN

Distributor

Watanabe Pipe Taiwan Co., LTD

Address

7F.-4, No.141, Sec. 1, Keelung Rd., Xinyi Dist., Taipei City,

Tel: +886 2 2768 2929

Distributor

You Hing International Co., Ltd.

Address:

No. 3, Daan Road, Shulin District, New Taipei City

Tel: +886 915156507

★ THAILAND

Distributor

The Selective Company Ltd.

Address:

<office> 637/1 Promphan 1 Building, 4th Floor (406-407), Lat Phrao

Road, Chom Phon, Chatuchak, Bangkok 10900

<showroom> 1035 (room714 B building) Phloen Chit Rd, Lumphini,

Pathum Wan, Bangkok 10330

Tel: +66 0 9 5662 9239

Website: https://www.the-selective.co/ Mail: info.theselective@gmail.com

Distributor

Hangzhou Sanwu Decoration Technology Ltd.

Address: <showroom>

Room1104, Bosheng Building, 1912 Binxing Road,

Binjiang District Hangzhou, CHINA

Tel: +86 4006358135

Shanghai Sanwu Architectural Design Co., Ltd.

Address: <showroom>

No.1108, Zhenbei Road, Putuo District, Shanghai, China Red Star Macalline, South Building-B8218

Tel: +86 13917732013

Ningbo Xiyun Technology Co., Ltd.

Address: <showroom>

1st Floor, Fuyue City, Nanmen Street, Haishu District, Ningbo City

Tel: +86 15869360809

★ USA

Branch

sanwacompany USA Inc.

Address:

21221 S Western Ave UNIT 215, Torrance, CA 90501

Mail: global@sanwacompany.co.jp

Distributor

NIKKA U.S.A. CORP.

Address: <showroom>

18541 Hawthorne Blvd. Torrance, CA 90501

Tel: +1 310 616-5211

★ SINGAPORE

Distributor

Retro Colony Pte Ltd.

Address:

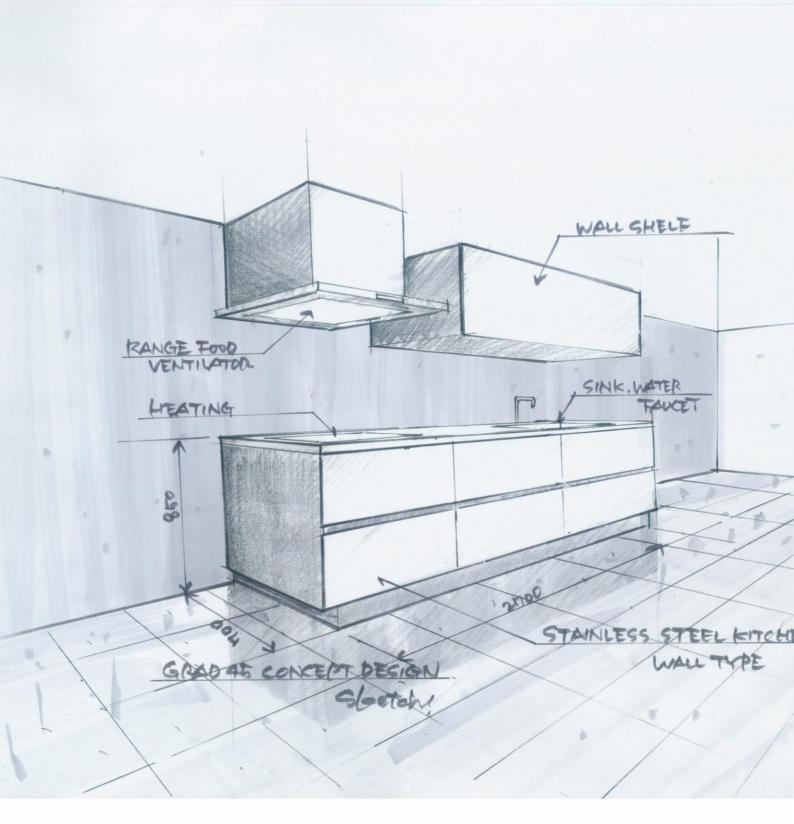
<showroom> 2nd Floor, 19 Niven Road Singapore 228366

Tel:+65 6259 2609

Website: https://www.retrocolony.com/

Mail: sales@retrocolony.com





SYSTEM KITCHEN

••• sanwa company

System Kitchen Line-up



Grad LX



Elevato EX



Witte



Kubire Kitchen



Grad 45



Elevato



Osso



Plain-K Midium

Grad LX

System Kitchen

Made in JAPAN



Grad Series top-end model in pursuit of high-quality beauty

"GRAD LX" is a series that pursues even higher quality beauty in addition to the sophisticated design of "GRAD 45", which is popular for its all-stainless-steel design.

Grad LX

System Kitchen

Made in JAPAN





Worktop thickness is only 12mm. By making it as thin as possible, it brings out the black color and gives it a solid impression. It creates create a solid impression that accentuates the black color.



Dishwashers of the brand of your choice can be incorporated.



Large capacity drawers for pots, bowls, seasonings, etc. are equipped with silent rails that open and close quietly.

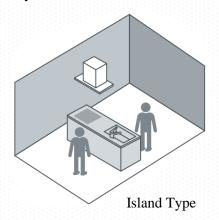


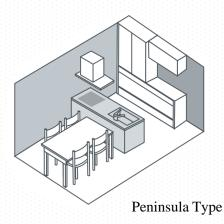
A stylish square-corner stainless sink that showcases Japanese craftsmanship. The sink can be installed on the left side, or on the right side.

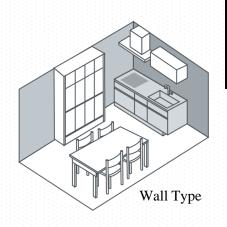
| Size | Width: 2100 · 2400 · 2550 · 2700mm Height: 800 · 850 · 900mm Depth: 650 · 670 · 900mm | | |
|-----------------|---|---|--|
| Туре | Wall type / island ty | pe / peninsula type | |
| | | Width: 800mm Depth: 190mm Depth: 420mm | |
| Finishing Touch | Door leaf | Stainless steel (SUS443J1, acrylic silicone resin coating) | |
| | | Drawer (Silent Rail) | |
| | Base cabinet | Opening (with dining side storage only) / Stainless steel (SUS443J1) hairline | |
| | Wall Cabinet | Flip-up/stainless steel (SUS443J1) hairline | |

Kitchen choosing

1. Layout







2. Plan



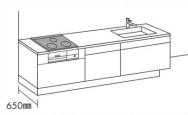
| Island Type | Peninsula Type |
|-------------|----------------|
| W2100mm | W2100mm |
| W2400mm | W2400mm |
| W2550mm | W2550mm |
| W2700mm | W2700mm |



Island/Peninsula Type with front storage



| Island Type | Peninsula Type |
|-------------|----------------|
| W2100mm | W2100mm |
| W2400mm | W2400mm |
| W2550mm | W2550mm |
| W2700mm | W2700mm |

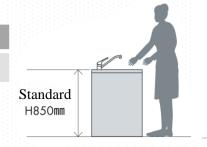


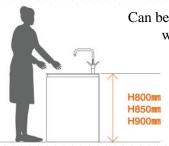
| | | Wall Type | |
|-----|--|-----------|--|
| | | W2100mm | |
| - : | | W2400mm | |
| | | W2550mm | |
| | | W2700mm | |

3. Kitchen height



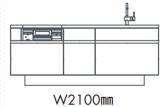
(Height) \div 2+2.5 \sim 5cm

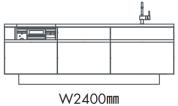


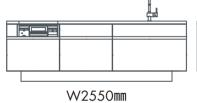


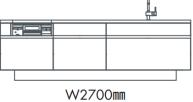
Can be adjusted to 800 or 900mm with additional charge

4. Width









Grad 45

System Kitchen

Made in JAPAN



A Stainless-steel System Kitchen Combines Functionality with Beauty

"Glad45" an original system kitchen to enjoy the beauty of all stainless steel, is packed with the commitment of the sanwacompany. This stainless kitchen would change to hi-graded atmosphere in your living space.



The entire surface is made of stainless steel, and the design is designed to eliminate the waste and highlight the upper texture of the material. The door and side panels are processed so as not to see the small part, and processing is thoroughly taken care of, so that the image is clean and thorough.

Worktop Finish



Because it is all stainless steel, it is hard to generate mold and can be used cleanly. In addition, it is possible to select vibration finish or matte black finish as an option, or to incorporate a dishwasher from an overseas manufacturers.







Vibration Finish

Kitchen Color



Hairline Finish



Vibration Finish



Matte Black Finish







From the luxurious feel of the stainless steel to the 45° cuts on the corner joints, the attention to detail brings the best of this clean, simple design. Large and easy-to-use designs storage drawers



Fits well with W450/600 dishwasher



A stylish square-corner stainless sink that showcases Japanese craftsmanship. The sink can be installed on the left side, or on the right side.



All-stainless-steel, including front side cabinet. It has a beautiful design like a mirror while having sufficient storage capacity.





| Size | Width: 1800 (no dishwasher setting), 2100, 2400, 2550, 2700 mm Height: 800/850/900mm Depth: 650/670/850/900mm | | | |
|----------------------|--|--|--|--|
| Type | Wall type / island | rpe / peninsula type | | |
| Finishing touches | Worktop | Stainless steel (SUS304) hairli | ne, vibration | |
| | Sink | Stainless-steel (SUS304) Hairline / Vibration Finish Damping Sink: (W1800) L:550mm D: 190mm W:420mm (W2100~) L:800mm D: 190mm W:420mm Length: 800mm Width: 190mm Depth: 420mm | | |
| | Door leaf | Hairline: Stainless steel (SUS443J1) Vibration: Stainless steel (SUS304) Black color: Stainless steel (SUS443J1, acrylic silicon resin coating) | | |
| | Base cabinet | Drawer (Silent Rail) Opening (with dining side storage only) Stainless steel (SUS443J1) hairline | | |
| | Wall Cabinet | Flip-up/stainless steel (SUS443J1) hairline | | |
| Option | | | | |
| Faucet | <u></u> | Cooker Gas cooker | IH cooker Flexible install surfaces for Induction or Gas cooker | |
| Range hood | | Dishwasher | Wall Cabinet | |
| |) | | | |

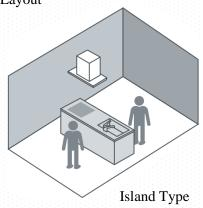
Grad 45 Cupboard

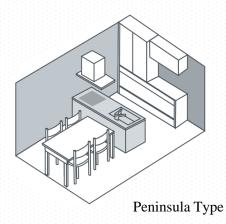
made in Japan

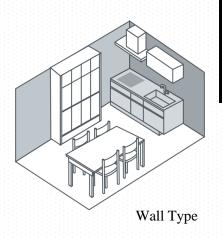


Kitchen choosing









2. Plan



With Back wall Double-Door Cabinets

| Island Type | Peninsula Type |
|-------------|----------------|
| W2100mm | W2100mm |
| W2400mm | W2400mm |
| W2550mm | W2550mm |
| W2700mm | W2700mm |



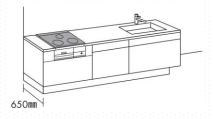
With Counter

| Island Type | Peninsula Type |
|-------------|----------------|
| W2100mm | W2100mm |
| W2400mm | W2400mm |
| W2550mm | W2550mm |
| W2700mm | W2700mm |



| Without Back | wall Double- |
|---------------|--------------|
| Door Cabinets | |

| Island Type | Peninsula Type |
|-------------|----------------|
| W2100mm | W2100mm |
| W2400mm | W2400mm |
| W2550mm | W2550mm |
| W2700mm | W2700mm |

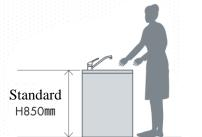


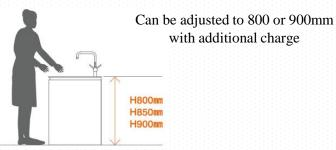
| | Wall Type | |
|--|-----------|--|
| | W2100mm | |
| | W2400mm | |
| | W2550mm | |
| | W2700mm | |

3. Kitchen height

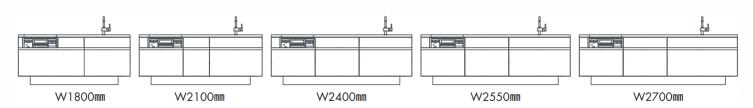
Ideal kitchen height

(Height) \div 2+2.5 \sim 5cm





4. Width



Construction Portfolio









Construction Portfolio









Witte

System Kitchen

- · Made in Japan
- · @Made to order
- · Size can be specified
- · Lead time: 2month~

From a showing-off to an attractive kitchen

"Witte" has achieved high design at a price range that is easy for many people to reach.



While valuing the realistic texture, we are particular about the beauty of the details and finished it in the ultimate minimal design with outstanding edges. The floating style floats in the air creating a lightness that doesn't become too heavy. It is a kitchen that will become the standard in the future, sublimating the Living-Dining-Kitchen room into a space that people want to gaze at.





12 color variations in pursuit of a realistic texture

Silver

Black

The main body of the kitchen is available in 6 colors that express a solid feeling like mortar, an aging feeling like rusted metal, and aged wood grain. The handle and architrave are available in two colors: silver and black for a sharper impression. Please enjoy the coordination that matches the interior by combining them freely.



Vibration

Hairline











1. Square sink

The sink also pursues a minimal design. It has a stylish finish with a square form that suppresses the roundness of the corners.

2. Storage cabinets on the both front and back side

In the face-to-face plan, we have a 915 mm depth type with a storage space on the dining side..

3. Fastening process to create sharp edges

The corners are cut at an angle of 45 degrees and welding joint together to create a beautiful edge while consolidating the lines into a single line.

4. Sufficient storage space

The drawers are wide and deep enough to accommodate pots and cooking utensils. Since it can be pulled out by hand, there is no need for a handle, and the appearance is neat.





[Worktop] Stainless steel (SUS304) hairline, vibration

[Sink] Stainless steel (SUS304) Hairline/Silent sink/

Size: L760 x W410 x D195 mm

[Door] Olefin sheet pasted / handle specification

[Base cabinet] Drawer (silent rail), opening

(dining side storage only: push open)

<Exterior> Door same surface material finish

<Interior> Decorative perch

<Plinth> Silver: PET sheet, Black: Olefin sheet

[Wall Cabinet] Opening

<Exterior> Door same surface material finish

<Interior> Decorative perch

[Country of origin] Japan

Option

Faucet



Wide range of products such as shower head faucet or water filter faucet.

Dishwasher



Cooker



Flexible install surfaces for Induction cooker or Gas cooker



Range hood



Range hoods with excellent design and full functions for each plan.

Kitchen Dresser

made in Japan



Construction Portfolio








Elevato EX

System Kitchen

- · Made in Japan
- · @Made to order
- · Size can be specified
- · Lead time: 2month~



The kitchen is equipped with a dining side storage area with plenty of storage space. Cookers, range hoods, dishwashers and etc. can be chosen from world-standard appliances.





Elevato EX





1. The sink is 80cm wide and has spacious size, making it easy to use. The corners are curved by 10mm, and the drainage is excellent. In addition, the arched side panels and stainless-steel worktop have a unified thickness of 4cm.



- 2. The standard island and peninsula type has a convenient back of storage cabinets, provides convenient space to display and store dishes, cookbook... When closing the door, it will fit neatly into the interior.
- 3. Equipped with a hidden integrated outlet An outlet is secretly installed in back-of- storage cabinets for more convenient in case using a hot plate or tabletop IH on the dinning table.



Kitchen Color











Mirror white

Mirror black Matte white

Wood grain white

Hairline

Artificial marble Vibration

Option

Faucet



of Wide range products such as shower head faucet or water filter faucet. Cooker



Flexible install surfaces for Induction cooker or Gas cooker Range hood



Range hoods with excellent design and full functions for each plan.

Dishwasher





[Worktop] Stainless steel (SUS304) hairline, stainless steel (SUS304) vibration, artificial marble white

[Sink] Stainless steel (SUS304) Hairline/Silent sink

Sink size: L800 x 420 x D190mm


[Door] <Mirror white/Mirror black> PVC sheet attached <Matte white/Wood grain white> Olefin sheet attached/handle specifications

[Base cabinet] Drawer (silent rail), opening (dining side storage only: push open) / <Exterior> Door same finish <Interior> Color veneer

[Wall Cabinet] Raised

<Exterior> Door same finish <Interior> Color veneer [Country of origin] Japan

Construction Portfolio





Design by Live Estate

Construction Portfolio





Design by DECO DESIGN. Co., Ltd.

Elevato

System Kitchen

- · Made in Japan
- · @Made to order
- Size can be specified
- · Lead time: 2month~

High-grade model with attention to detail

A high-end model with attention not only to detail but also to the user experience.

The 6 cm thick stainless-steel worktop and large sink are installed by our highly skilled craftsmen. The storage that uses Blum's soft close drawer rails can be closed quietly and has enough storage capacity to clean up small items around the kitchen. The height of the drawers and materials such as stainless steel and mirror sheets (only the mirror type is used) make it easy to clean the kitchen.











1. All 6 cm thick stainless-steel worktop is handmade

From cutting, bending, welding to polishing, Japanese craftsmen carefully finish each piece.

Drawer with excellent storage capacity

In addition to the inner drawer that makes good use of dead space, the worktop is equipped with a small drawer for cutlery (knives, forks, spoons) and chopsticks

2. Highly acclaimed by professionals, the spacious sink is craftsmanship

The 80 cm wide square sink was made by a craftsman who produces professional kitchens, and the craftsmanship shines.



30 cm high plinth for convenience

The plinth is made 30 cm to become a shallow drawer storage.

This reduces the forward bending angle of the person who cooks every day and reduces the burden on the lower back.

Kitchen Color






Mirror black



Matte white



Wood grain white

Worktop Finish



Artificial marble Vibration

Mirror white

Option

Faucet



Wide range of products such as shower head faucet or water filter faucet.

Cooker



Flexible install surfaces for Induction cooker or Gas cooker

Range hood

Hairline



Range hoods with excellent design and full functions for each plan.

Dishwasher





[Worktop] Stainless steel (SUS304) hairline, stainless steel (SUS304) vibration, artificial marble white

[Sink] Stainless steel (SUS304) Hairline/Silent sink

Sink size: L800 x W420 x D190 mm

[Door] <Mirror white/Mirror black> PVC sheet attached

<Matte white/Wood grain white> Olefin sheet attached/handle specification

[Base cabinet] Drawer (silent rail)

<Exterior> Door same finish <Interior> Color veneer

<Baseboard> Stainless steel (SUS304) hairline

[Wall Cabinet] Raised

<Exterior> Door same finish <Interior> Color veneer

[Country of origin] Japan

Osso

System Kitchen

- · Made in Japan
- · @Made to order
- · Size can be specified
- · Lead time: 2month~

Simple form stands out

All stainless steel* frame kitchen

The simple design with the minimum necessary functions makes the kitchen look sleek and sophisticated. It is also attractive that you can arrange it according to your lifestyle, such as adding shelf boards and installing storage. Also, in addition to the stain-resistant stainless steel, the breathability and ease of cleaning unique to the frame kitchen allow you to keep it clean at any time. It is a kitchen with a high interior quality that meets the needs of users.







Osso









1. Sophisticated all-stainless

The material is stainless steel with a sense of luxury and cleanliness. The hairline finish moderates the luster and gives it a more sophisticated impression.

2. Don't show extra lines

There are no seams or steps between the sharp framework top and the curtain board, giving a clean impression. The texture of stainless steel stands out.

3. Removable front frame

You can freely use the space under your feet by removing the frame. * The parts that can be removed differ depending on the installation type.

4. Efficient use of space (optional)

By adding a punching bottom counter, cooking utensils can be neatly stored.





Osso is a fully custom-built stainless steel system kitchen from Japan with various layouts and options to choose from.





W1800: L550 x W420 x D190mm [Frame/pipe cover] Stainless steel (SUS443J1) hairline

[Drawer] Silent rail

[Country of origin] Japan

Option

Faucet



Wide range of products such as shower head faucet or water filter faucet.

Dishwasher



Cooker





Flexible instal l surfaces for Induction or Gas cooker

Range hood



Range hoods with excellent design and full functions for each plan.

| 5 | 1 | Z | e | • |
|---|---|---|---|---|
| | | | | |

W1800 W2100 W2400 W2550 W2700

Plain-K Medium

System Kitchen

- · Made in Japan / Indonesia (for the US)
- · @Made to order
- Size can be specified
- · Lead time: 2month~

The culmination of artisan craftsmanship Made in Japan system kitchens

"Plain K Medium" is an original kitchen featuring large-capacity pull-out storage and simple design.

A variety of options such as IH cooking heater and dishwasher are available for various layouts.

Plain K is a fully custom-built system kitchen from Japan. There are various layouts and options to choose from.





Plain-K Medium

The popular "Plane K Petit" is popular not only for its simple design, but for its many choices of faucets and heating equipment.





In addition to the clean white color, black has been newly added as a color variation that gives an urban and chic impression. Black with low gloss tightens the space and harmonizes with modern interiors and furniture. In a one-room apartment or a two-family house, you can achieve a more realistic kitchen space at a reasonable price.



White Black Brown Dark Brown







1. All-slide large-capacity storage

Since the partition plate is removed, pots and bowls can be stored neatly.

2. High quality & multifunctional sink

Our experience and history in the production of stainless-steel worktops and sinks tell us about our reliable quality.

3. Keep an open angle

The wall cabinet adopts a flip-up type. The door uses a flip-up hinge from Blum (Austria) that can be stopped at any angle.



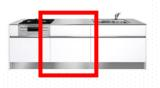




Single Door Bases

Not openable for upper cabinet

- Cabinets without dishwasher
- W 749 (1800,2100,2400,2550,2700)
- Cabinets with dishwasher
- W 869 (2100), 1049 (2400,2550,2700)
- H 800, 860, 900
- D 600.650, 900





Single Door Bases

Not openable for upper cabinet

W 270 (1800), 450 (2100), 750 (2400,2550,2700)

H 800, 860, 900

D 600.650, 900

Worktop Finish





Hairline

Artificial marble





Not openable for upper cabinet

- Cabinets without dishwasher
- W 749 (1800), 869 (2100, 2400), 1019 (2550), 1169 (2700)
- Cabinets with dishwasher
- W 749 (2100), 869 (2400), 1019 (2550), 1169 (2700)
- H 800, 860, 900
- D 600.650, 900





Back wall Double-Door Cabinets

W 600, 700, 800, 850, 900

H 800, 860, 900

D 600.650, 900



Option

Faucet



Wide range of products such as shower head faucet or water filter faucet.

Dishwasher



Cooker





Flexible install surfaces for Gas cooker or Induction

Range hood



Range hoods with excellent design and full functions for each plan.

[Worktop] Stainless steel (SUS304) hairline, artificial marble white

[Sink] Stainless steel (SUS304) hairline / Quiet sink (optional) /

With wire pocket sink (W1800 has no pocket sink) /

Sink size: <W1800> W550 x D400 x Depth 190mm

 $\langle W2100 \sim \rangle W750 \times D360 \times Depth 200mm$

[Door] Resin veneer/handle specifications

[Base cabinet] Drawer (standard rail/silent rail), Open (only with dining side storage: push open)

<Exterior> Resin veneer <Interior> Color veneer

[Wall cabinet] Raised / <Exterior> Resin veneer <Interior> Color veneer

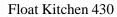
[Country of origin] Japan



Compact Kitchen · Mini Kitchen · Product Line-up

From 200,000JPY~







Grad 45 Compact Kitchen



KNS Compact Kitchen

From 100,000JPY~



Metallo



Mortana



Sency



Estico



Compact Kitchen 430



Pattina Compact Kitchen

Compact Kitchen · Mini Kitchen · Product Line-up

~ 100,000JPY







Cotone

Plain-K Petit

Vano







Minimorous

Rettangoro

Bony







Clasico



Sency made full use of metal texture such as steel and stainless steel. Making the worktop and sides as thin as possible, it turned out in a simple, sharp and sophisticated design. The embossed paint allows a high-quality matt texture of the cabinet, and one cannot easily notice soiling on the surface with a special process.











By making the thickness of the worktop and sides as thin as possible, the elements are reduced to their limits thus giving birth to a design composed only of lines and faces that harmonizes broadly not only with the modern spaces but also with the trendy industrial ones.







With its lean and simple design, it goes well with not only modern spaces but also trendy industrial spaces.

Worktop Finish



Stainless Hairline Vibration



Sency

| Size | Worktop Material |
|-------|------------------|
| W900 | Hairline |
| W1200 | |
| W1500 | Vibration |

 $[Size]W900 \cdot 1200 \cdot 1500 \times D600 \times H850 \text{mm}$

%Cabinet height 400 mm

[Worktop] Sink stainless-steel, integrated hairline/vibration

[Door] Steel plate powder coating (matte finish) / Hand-made specifications

[Base Cabinet] Drawer (silent rail)/

<Exterior> Steel plate powder coating

<Interior> Steel plate powder coating

[Flat bar legs] Stainless steel (SUS304)

[Country of origin] Japan

Option

Faucet



Wide range products such shower head faucet or water filter faucet.

Cooker



Induction cooker

Range hood



Sency Wall Cabinet



| Size | Color |
|--------------|-------|
| W450 | Black |
| W600 W900 | White |


[Size] W450/600/900 x D450 x H400mm [Door] Raised

<Exterior> Powder Coated Steel Plate

<Interior> Powder Coated Steel Plate, LED lighting [Country of origin] Japan


*Since installation conditions may differ depending on the ordinances of each local government, please contact the local fire department for details.

Construction Portfolio











Mortana

Compact Kitchen

Compact mortar kitchen that expresses modern personality

Even if you stick to the space design, you can't find a compact kitchen that harmonizes there. "Mortana" is recommended for designers and rental owners who have such thoughts. A minimal design that reduces the feeling of living by narrowing down only the functions necessary for the kitchen. It can also be used as a sub-kitchen for single-person designer apartments, offices, stores, and two-family homes.





Mortana

| Size | Cooktop Cutout | | |
|-------|--------------------|--|--|
| | With MOW09EAR/L | | |
| W900 | Without MOW09ENR/L | | |
| W1150 | With MOW11EAR/L | | |
| W1130 | Without MOW11ENR/L | | |

Option

Faucet





Range food











- 1. Stainless steel square sink with fewer rounded corners is crimped from above of the tile worktop plate for a neat fit.
- 2. The top and side panels are tiled with the same mortar look. The joints have a beautiful finish that does not show the edges due to the "fastening process".

Cooker



Gas cooker



Induction cooker

[Size] W900/1150 x D550 x H850mm [Worktop] Porcelain tile

[Sink] Stainless steel (SUS304)

[Counter auxiliary bracket] Powder Coated Steel Plate

[Accessories] Drainage trap, drainage equipment set, Counter auxiliary bracket gray (fixing screw included)

[Country of origin] Japan, China

Rettangoro

Compact Kitchen

made in Japan

A minimal kitchen that combines functionality and elegance

Rettangoro is an attractive new form that overturns the conventional image of a kitchen. White artificial marble that gives a stylish and clean impressionI used it and pursued a simple design. It is also recommended for a second kitchen such as a bedroom or a bedroom.











Option

Faucet





Cooker







Induction cooker

Range food



[Size] W900/1200 x D450 x H850 mm [Worktop] Sink-integrated artificial marble matte white [Piping cover] Made of FRP [Accessories] Drainage trap (S trap), drainage equipment set [Country of origin] Japan

Minimorous

Compact Kitchen

made in Japan

Realization of a free space that is refreshing under your feet


The leg is minimized down as much as possible to have an open space under the worktop. You can put large baskets and storage boxes that normally could not fit in a general kitchen, or you can sit down with a chair to do housework.

Handmade kitchen carefully crafted by skilled craftsmen with stainless steel processing.





Spacious, easy-to-use sink.



The small part in front of the worktop is cut diagonally.





Peninsula type



Wall type

Improving a sleek impression by cutting the edge diagonally so that the top plate looks thin. By adopting a kitchen sink that can be used in a wheelchair and a shallow sink, you can use it smoothly even while sitting in a wheelchair.

Specification

Width: 750/900/1200 / 1500mm Height: 850mm Depth: 500 / 600mm

Finish: Body Stainless steel (SUS430) No.4 Finish: Top board stainless steel (SUS430) No.4

Load capacity: 20kg

Compact Kitchen 430

Compact Kitchen

made in Japan

With the image of a stainless-steel box, we have pursued a simple design by eliminating the handles that give a feeling of unevenness. This is a stainless-steel kitchen that has won the Good Design Award for its "minimal style," which eliminates waste to the limit. It is easy to adapt to the background, and the layout and layout can be expanded.







Design work is done by craftsmen even in small areas, and we offer high quality above the price. It is a kitchen that can meet all needs such as designers' condominiums, senior condominiums, and second kitchens.





[Size]

Wall mount type: W900/1200/1500 x D600 x H850mm Island type: W900 · 1200 · 1500 × D750 × H850mm [Worktop] Stainless steel (SUS430) No.4 finish [Sink] Stainless steel (SUS430) No.4 finish [Door] Stainless steel (SUS430) No.4 finish/handle specifications

[Base Cabinet] Open + Drawer (silent rail) [Country of origin] Japan

Float Kitchen 430

Compact Kitchen

made in Japan

The waste has been trimmed to the utmost limit and based on the popular «Compact Kitchen 430» with a sleek design, we have finished a design that pursues a more luxurious feel. Not to mention the design, the kitchen is also practical.





In order not to feel the weight of stainless steel, the legs are attached and the whole-body floats, creating a sense of openness. The support legs are machined from aluminum, and the spiral groove creates a high-class feel.



[Size]

Wall mount type: W900/1200/1500 x D600 x H850mm Island type: W900 · 1200 · 1500 × D750 × H850mm [Worktop] Stainless steel (SUS430) No.4 finish [Sink] Stainless steel (SUS430) No.4 finish [Door] Stainless steel (SUS430) No.4 finish/handle specifications

[Base Cabinet] Drawer (silent rail) [Country of origin] Japan





Faucet



Wide range of products such as shower head faucet or water filter faucet. Cooker



Gas cooker



Induction cooker

Grad 45 Compact

Compact Kitchen

made in Japan

The brand-new compact size of "GRAD 45" is packed with sanwacompany's passion for technology and design.

It realized a renewed design giving a high-class look to the kitchen and paying great attention to details, such as side panels and fastenings not showing the edge of the doors. The vibrant finish of the stainless steel softens the glossy effect thus allowing its blending with different spaces.









Worktop Finish





Stainless Hairline

Vibration (Optional)

The use of special fastenings with the made-in-Japan excellent metal processing technology, as well as the 45degree cuts at the joint of the drawer and cabinet, provides a beautiful sense of unity that hides small edges.

A stylish sink with sharp corners reflects Sanwa Company's craftsmanship technique. The fine vibrant finish gives a soft expression to stainless steel that obtains the typical texture of traditional Japanese handmade paper.





Option

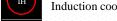
Faucet





Cooker

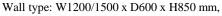
Induction cooker











Gas cooker

Island type/Peninsula type: W1200/1500 x D620/800 x H850 mm

[Worktop] Stainless steel (SUS304) hairline, vibration

[Door] Hairline (SUS443J1), Vibration (SUS304)

[Base Cabinet] Drawer (silent rail)[Sink] Stainless steel (SUS304)

Handmade square sink / Drainage trap shape ø115mm


[Country of origin] Japan

Plain-K Petit

Compact Kitchen

made in Japan

The popular "Plane K Petit" is popular not only for its simple design, but for its many choices of faucets and heating equipment.

















In addition to the clean white color, black has been newly added as a color variation that gives an urban and chic impression.

Black with low gloss tightens the space and harmonizes with modern interiors and furniture. In a one-room apartment or a two-family house, you can achieve a more realistic kitchen space at a reasonable price.

Cabinet Color





Black

Finish





Hairline

Artificial marble

Option

Faucet



Wide range of products such as shower head faucet or water filter faucet.

Cooker



Gas cooker



Induction cooker

Range food









| Size | W900 · 1200 · 1500 · 1800mm H850mm D600mm | | | | |
|---------------------|---|--|--|--|--|
| Туре | Wall Type | | | | |
| Color | Door | White, Black | | | |
| Finishin g Touch | Cabinet | <exterior> Resin veneer <interior> Color veneer</interior></exterior> | | | |
| | Hanging cabinet | <exterior> Resin veneer (partly incombustible) <interior> Color veneer</interior></exterior> | | | |
| | Worktop | Stainless Steel (SUS304) Hairline | | | |
| | Sink | Stainless Steel (SUS304) | | | |

Cotone - Vano

Compact Kitchen

made in Japan



Clasico

Compact Kitchen

made in Japan





VANITY

••• sanwa company

SENCY

Vanity

made in Japan

Sency Vanity is a vanity utilizing the processing technology and materials known for its performance in the automobile industry developed into household appliances.





SENCY VANITY








Option drainage cover

Taking full advantage of Japan's sheet metal working and welding techniques, the body does not use a single screw, and a sharp design was realized by minimizing the thickness of the worktop and the side panels.



The embossed satin finishing coat reduces diffused reflection, giving a fine matte look as well as a forgiving feature for hiding stains.

The minimal and clean design will fit not only a modern interior, but also the trendy industrial look.

Color









| Size | Width | 600 · 750 · 900mm | | |
|-----------------|--|---|--|--|
| | Height | 400mm * Top plate height when pipe cover is installed: 800 to 900 mr * Top plate height when legs are installed: 850 mm | | |
| | Depth | 550mm | | |
| Color | Black, White | | | |
| Finishing touch | Workto p Bowl | Stainless-steel (SUS304) Faucet mounting hole : φ36mm | | |
| | Cabine t | Steel plate powder coating | | |
| Accessories | Dedicated perforated plate/perforated plate cover *Mirror, faucet, drain fitting, and stopcock are not included. | | | |

Fine

Vanity

made in Japan

"Fine" is a wash-stand whose frame design is the concept.

The thin frame of the stand and the matching mirror maximize the sense of space in your bathroom.











Dimensions W600/750/900 x H800 x D500mm Material: Polyester artificial marble







Because all of the screws are hidden within the design, Fine looks very simple and neat. Delivery is easier and the ultra-thin design allows for plenty of work-space while your bathroom is being installed.

There are two choices of color for Fine bowl, grey or white. The shelf board and drawer come in 2 color of black and white, allowing you to coordinate to suit your own personal taste.

Fine Mirror

These mirrors from the same series can be coordinated to create a sense of unity.





Liclair

Vanity

Create your own sophisticated wash space with your favorite wash bowl and lower stand







Float type black



Drawer type white

- -"I want to create my own wash space with my favorite wash bowl and lower stand."
- -"I want to spend in a sophisticated washroom like a hotel that does not give a feeling of living."

If you have such a request, the washbasin stand "Liclair" is perfect. Liclair is the ultimate minimal design composed of faces and lines.

The decoration has been trimmed to the utmost so that it fits easily into any washbasin. In addition, it has enough storage capacity to store small items, so you can keep the wash space clean.

Specification

Float type: W750/900 x H365 x D550mm Drawer type: W750/900 x H690 x D550mm



WASHBOWL

••• **sanwa**company

Fucca

Washbowl

Deep wash bowl with stylish design, balancing trend design and daily needs

The wash bowl "Fucca" is perfect for those people, who want to create a fashionable washroom space, but at the same time also think that practicality such as ease of use and ease of maintenance is still important.









The thin edges that can only be achieved with artificial marble, the color development that incorporates black and gray, and the matte texture are exactly the designs that meet recent trends.



White W450



Black W450



Gray W600



White W600



| Material | Artificial marble |
|----------------------|---|
| Size | W450 x D450 x H270 mm W600 x D450 x H270 mm |
| Storage size | D156 x H200mm |
| Faucet mounting hole | ø36mm |
| Capacity | 15L (W400) 21L (W600) |
| Accessories | Perforated plate cover, Accessory plate, Wall mounting screw |
| Maximum bowl depth | 22.0mm |
| Overflow | X |
| Country of Origin: | China |
| | Wall-mounted |







Option: Wood Plate Size: W130xD549xH14

Rettangoro

Washbowl

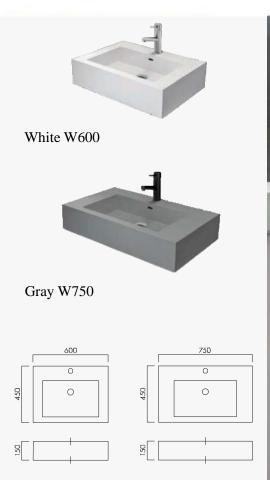
By using artificial marble, a square shape with an edge that is difficult with pottery and a matte finish with reduced luster are realized.

The deep bowl does not have to worry about splashing water and can store plenty of water.

The seamless design makes it difficult for dirt to collect in the gaps and is easy to clean.









Option



Towel bar - Stainless steel W750



Towel bar – Black W750





| Material | Artificial marble |
|----------------------|---|
| Size | W600 x D450 x H150 mm W750 x D450 x H150 mm |
| Storage size | D156 x H200mm |
| Faucet mounting hole | ø36mm |
| Capacity | 8L (W600) 9L (W750) |
| Accessories | Perforated plate cover (with hair catcher) Accessory plate, Mounting screw |
| Maximum bowl depth | 110mm |
| Country of Origin: | Vietnam |

Cara

Washbowl

made in Japan

"Cara" - a washbowl of minimum thickness and flat surfaces, enabled by proud Japanese metal processing in both plating and welding.

Great performance is exerted in wet areas due to the base stainless steel with a hybrid coating (organic/inorganic) with high hardness and durability and low pollutants.







Cara



The matte monotone texture adds modern taste to a space, and open shelf provides a neat storage for bath items.

Right-angled bend process was used during plating, to realize a sharp and simple design for ultimate minimalism for any space. Unlike ceramics, high-temperature firing is unnecessary, contributing to a CO2 emissions reduction effect.

Color: White, Black, Gray










White W400

Gray W400


White W600

Black W600

Size









| Material | Stainless-steel |
|----------------------|---|
| Size | W400 x D400 x H400mm W600 x D400 x H400mm |
| Storage size | D156 x H200mm |
| Faucet mounting hole | ø36mm |
| Capacity | 13L (W400) 19L (W600) |
| Accessories | Perforated plate cover, Accessory plate, Wall mounting screw |
| Maximum bowl depth | 115mm |
| Overflow | x |
| Country of Origin: | China |
| | Wall-mounted |

Asse

Washbowl

made in Japan

Mastering the Trend of Thin Edge Lines

The trend in recent years has been for washbasins to have thin edges. "Asse" with stainless-steel material – has achieved a thin edge line that cannot be expressed in artificial marble or ceramic. By using a right-angled bend process taking advantage of Japanese metal processing techniques, it is only expressed as lines and surfaces without R-corners.







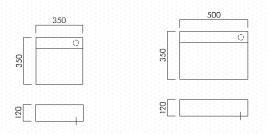


The user-friendly storage shelf adds an eye-catcher for the design. Drain hardware, including a perforated plate, is completely hidden to realize the beautiful design from every angle. Due to the metal material, the product is crack resistant. A hybrid inorganic/organic coating with high hardness and excellent stain and weather resistance is used for the coating.

Color: White, Black, Gray



Size




| Material | Stainless-Steel (SUS304) |
|--------------------|--|
| Size | W350 x D350 x H120 mm W500 x D350 x H120 mm |
| Overflow | X |
| Capacity | 9L (W350) 13L (W500) |
| Accessories | Perforated plate, Perforated plate cover |
| Maximum bowl depth | 82mm |

Orlonof

Washbowl

Edgy design and matte texture

The edgy, sharp design, chic color, and matte texture of the painted finish create a minimalist modern washroom space.



Orlonof




A washbasin with an edgy design made from artificial marble. Make the edges stylish by making them slim to the limit.

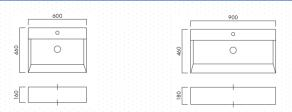
Eliminating as much decoration as possible, the linear design that is extremely simple stands out with an edge unique to artificial marble that is impossible with pottery and glass.

The plate, on which small objects can be placed, can be moved from side to side and is easy to remove.

Color: White, Black, Gray



Size



| Material | Engineered stone |
|----------------------|--|
| Size | W600 x D460 x H180mm W900 x D460 xH180mm |
| Faucet mounting hole | ø36mm |
| Capacity | 13L (W600) 19L (W900) |
| Accessories | Perforated plate cover, Accessory plate, Wall mounting screw |
| Maximum bowl depth | 110mm |
| Overflow | X |
| Country of Origin: | China |
| | Wall-mounted/ Table-top |







Caliza

Washbowl

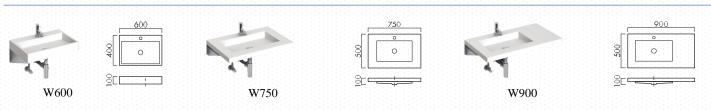
made in Japan

A stylish morning wash could change your day.

Made in Japan based on the design of Roberto Franco from Barcelona. Adopted artificial marble with heat resistance and acid resistance.



Size





| Material | Artificial marble (matte white) |
|----------------------|---|
| Size | $ \begin{array}{l} W600 \times D400 \times H100 \text{mm} \\ W750 \times D500 \times H100 \text{mm} \\ W900 \times D500 \times H100 \text{mm} \end{array} $ |
| Faucet mounting hole | ø36mm |
| Capacity | 10L (W600), 12L (W750), 10.5L (W900) |
| Accessories | Wall fixing bracket hardware (steel/chrome plated finish), mounting parts |
| Maximum bowl depth | 75mm |
| Overflow | X |
| Country of Origin: | Japan |

SUSCaliza

Washbowl

made in Japan

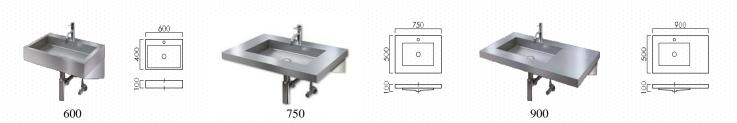
Square stainless-steel bowl that stands out for its sharpness

Extreme form of simple design - SUSCaliza is the product made to match for any kind of space design.

No decoration, no nothing. Just make it simple.



Size







Regular wash basin is made of ceramic, but SUSCaliza is made of stainless steel, which is totally different material, and it will bring you to simple form and the taste of metallic. The durable stainless -steel material ensures that the washroom space is always clean.

Thin Edge

Washbowl

Curves and matte texture give a modern and light impression

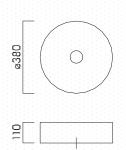
Thin Edge" adds a modern lightness to artificial marble with its thin rounded edges and matte texture.



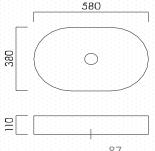
Size

The 380 mm circle shape is easy to use for hand washing, and the 580 mm oval shape is large enough to wash your face.









Spinning

Washbowl

made in Japan

Formative beauty of stainless-steel material created by craftsmanship

The stylish appearance of the "Spinning" is the result of a technique called "spinning" that has been handed down from generation to generation.



The product was awarded the German Design Award for its artistic beauty created by a limited number of Japanese craftsmen.







Specification

Outer size: ϕ 350 × Height 135mm

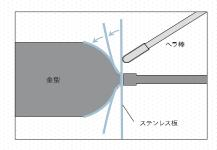
Bowl Depth: 115mm Bowl Capacity: 5.5L

Materials: Stainless steel hairline

finish (SUS304)







Hemisphere made by a metal lathe is almost perfect circle, and circular slit and simple form express the universal beauty.

Angolo

Washbowl

made in Japan

ANGOLO is a stainless-steel wash-hand basin designed for bathrooms with tight space constraints, e.g. for shops and bachelor apartments. Its minimal size realized by a stainless-steel top panel with a round sink allows for effective use of space even in a narrow wash-hand space. The 3 mm stainless steel top panel is strong enough to withstand hard use and is easy to clean and gives the sink both durability and a pleasant appearance.









Size

The lineup includes two types: "Angolo Flat," which is installed on a flat wall, and "Angolo," which fits snugly into a toilet corner



Specification

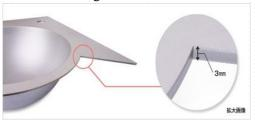
Size: W350 x D350 x H110 mm

Bowl Depth: 105 mmBowl capacity: 3.0LWater tap hole size: $\phi 25 \text{mm}$

Materials: Stainless steel blast finish (SUS304)



*Faucet, drainage are excluded



Shiragaki En

Washbowl

made in Japan

Fusion of Traditional Shigaraki Ware Technology and Design

Shigaraki ware, which has been handed down from the Middle Ages to the present and is counted as one of the "Six Ancient Kilns of Japan", is characterized by its rustic taste that comes from rough clay. "Shigaraki En" brings out the pottery techniques with sanwacompany's simple design. The two monotone colors and the perfect circular form give a clean impression that is in harmony with the Japanese spirit.











White





Specification Countertop washbowl

Size:ø400×H130mm

Material: Ceramic (Shigaraki ware)

Without overflow Capacity: 5L

Maximum bowl depth: 100mm

Country of Origin: Japan

Shiragaki


Washbowl

made in Japan

Shigaraki ware made with the utmost care

A space rich in flavor

Shigaraki" is a modern washbasin made from Shigaraki ware, which was closely associated with daily life in the Edo period. "Shigaraki" is popular for its high quality backed by tradition, which is created from high quality clay and fired with great care.



Shigaraki Roll



Shigaraki





Shigaraki Mano





Shigaraki Grande





Specification Countertop washbowl Ceramic (Shigaraki ware) Without overflow Country of Origin: Japan

Shiragaki Concrete

Washbowl

made in Japan

Let's bring a Japanese vibe to your house with Shigaraki Concrete,

a washbasin that has practical utility and harmonizes with modern spaces while reflecting the beauty and high quality of traditional Japanese crafts.







Pratico

Washbowl

made in Japan

Impact and practicality realized in a space-saving design

At 17 cm deep, this minimalistic design wall-mounted hand wash basin is extremely slim and space-saving bringing an edgy feeling. Using stainless steel as the base material, the minimalist design with thin edges, which makes full use of Japanese metalworking technology, makes a fresh impact on the user.







The high-back design with high hardness and durability coating also provides practicality to guard against water splashes. Durable stainless steel is used as the base steel material to achieve the latest interior trend slim edge.

Size

| Material | Stainless Steel |
|----------------------|--|
| Size | W450 x D170 x H400mm |
| Faucet mounting hole | ø25mm |
| Capacity | 3L |
| Accessories | Perforated plate cover, Accessory plate, Wall mounting screw |
| Maximum bowl depth | 52.5mm |
| Country of Origin: | Japan |
| | Wall-mounted/ Table-top |



The sharp form and achromatic black & white color can fit any space regardless of taste.

LEPTO COUNTER

Washbowl

made in Japan

Series product of slim washbasin LEPTO.

LEPTO COUNTER is new product, that can effectively utilize the dead space of the toilet









A winner of "iF Design Award 2016", "Good Design Award 2015" and "German Design Award 2017".

Efficient use of dead space and you can design smart atmosphere in a washroom. Counter made by cultured marble keeps clean with easy clean-up. Possible to construct the size with your space. Also, you can choose the type from "Wall-mounted type", "Placed type" and "Counter only type 2016",

Dimensions

Wall type: W1820 \times D170 \times H550mm Stationary type: W1820 \times D170 \times H800mm



LEPTO INWALL

Washbowl

made in Japan

Well organized limited space – this is one of Japanese sense of beauty. The concept of our product, slim wash basin Lepto, is coming from this Japanese sense of beauty.








LEPTO INWALL is our new product, as you can guess, inwall type Lepto. Place Japanese smallest slim wash basin into your wall. It needs less space but creates simple and clean space. Cabinet hides drain-pipe, and also stock some toilet paper. Choice of black color inspired from Urushi paint, or porcelain looking white color. Both mirror finish. Faucet has foamed water discharging device, which brings less water splash.

Dimensions $W460 \times D250 \times H800$ mm Materials: Artificial marble





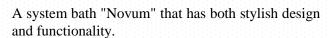
Bath - Door

••• sanwa company

Novum

System-Bath

made in Japan



Since it is a place that is used every day, it has been renewed in consideration of its beauty and ease of use, its resistance to dirt, and its ease of maintenance.

We also offer a full range of options for upgrading the bathroom to provide a comfortable space as you wish.





Novum

A system bath "Novum" that has both stylish design and functionality.

Since it is a place that is used every day, it has been renewed in consideration of its beauty and ease of use, its resistance to dirt, and its ease of maintenance.

We also offer a full range of options for upgrading the bathroom to provide a comfortable space as you wish.







Clean Floor

The edge of the floor is raised, making it stain-resistant and waterproof. In addition, the floor surface is uneven to prevent slipping and to make it easy to dry.



Stylish without feeling like "storage" Stainless steel mirror shelf





Bubble bath at home!

Ultra fine bubbles, which are too small to be seen by the naked eye, are generated when the water is heated and when the water is reheated. The effect is expected to have a warming effect that keeps the body warm to the core, a cleaning effect that makes it easier to remove sebum and dirt, and a beautifying effect that increases the moisture content of the skin.

Shower Booth 700

Shower Booth

made in Japan

Elegant Shower Time Surrounded by High-Quality Design


Shower booths are ideal for today's busy lifestyles, allowing you to work up a sweat more easily than taking a bath. Enjoy a moment of healing in a premium space with both design and functionality in a space-saving design.





In addition to the existing two colors of white and black, the wall panels now come in the same four colors as sanwacompany's "NOVUM" system bath.











The floor is designed to be comfortable for wet feet, and is coordinated with the wall panels in the same color. In addition to the environmentally friendly wall panels, stylish vertical mirrors, and other high-grade components, options are available to further enhance the luxurious feel of the shower stall. Three ceiling heights and two depths are available, and the 0712 size can be arranged to suit your needs, including the option of a single swinging door.

[Basic Components] Ceiling panel: Decorative steel plate (Grace White)

Wall panel: Decorative steel sheet (Grace White, Black Random Line, Low Light,

Travertine Classico, Sumi Mortar, Low Gray) Lowe Gray)

Floor panel (waterproof pan): FRP (medium white, medium gray)

Drainer cover and drainer trap: Resin drainer eyelet / drainer trap with hair catcher

[Country of origin] Main unit: Japan



The space looks spacious and clean.

Minimal design wrapped in glassThe shower booth "Traspa" is designed to be as simple as possible, consisting of only the minimum number of elements. It is made of tempered glass, which is highly durable and maintains a sense of openness in the space without being overly conspicuous.







Composed of a minimum number of parts


"Traspa" is composed of the minimum number of parts, with no waste down to the smallest detail. The corner joints have been made as thin as possible to create a beautiful shower time as if it were made only of glass.





A half-unit bath that realizes a discerning space is born

You want a stylish bathtub in your bathroom. However, the waterproofness of the unit bath and the ease of maintenance are also hard to get rid of. The "Balnea" has been long awaited by such people and has finally been born.



This is a so-called "half unit" that combines the advantages of a unit bath with those of conventional construction. The bathtub is designed to be easy to use, with the piping for the reheating system, which would normally be exposed between the walls, is placed under the floor. The structure prevents the drainage from the bathtub from flowing into the washing area. You can choose your favorite bathtub and tiles to create the bathroom you want.


The lower part of the space is packaged with the advantages of a unit bath, making it easy to choose wall and floor combinations.

The upper part of the space can be finished freely using conventional construction methods, and is recommended for cases with windows and beams. Enjoy coordinating with Sanwa Company's original bathtubs, which are popular for their modern design.

Wall - Floor Tile

The walls and floors are porcelain tiles with a luxurious feel. You can choose from 3 combinations.

*The combination of wall and floor tiles cannot be changed.







Ash gray

Amber

Lamp Black



Bathtub

You can combine with sanwacompany's original bathtub "Barca", or "Groovy Eight".



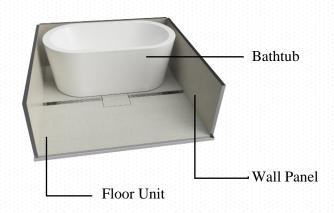




Groovy Eight

Half Unit Type Set

Half unit type with a set of floor, waist wall and bathtub.




Bathroom door (Optional)



Swing doors Resin surface



Swing door Grass surface



Swing door + fix window Grass surface

[Size (internal)] 1600 x D1600 x H577 mm (half wall)

[Bathtub] Pop-up drain plug, with overflow, with/without reheating piping, acrylic, white color

[Floor] Split structure of floor pan of washing area and bathtub floor pan, porcelain tile (FRP base)

[Wall] Half-wall, without /with faucet hole,

%hole position UL-350mm, hole pitch 200mm, porcelain tile (cement board base)

[Door] Frame: Aluminum,

Surface material: Resin/toughened glass (with shatterproof film)

[Country of origin] Japan, China

Ofree Highback

System-Bath

Enjoy the best bath time at home, as if you were spending time in the bus space of your hotel. The headrest, which stands up in an organic form, allows you to relax and relax, giving you a sense of security as if you were wrapped up. The inside of the bathtub has a smooth texture that is gentle on the bare skin, and the outside has a matte texture with a high-quality feel. Whether you're soaking in it or looking at it as a space, you'll feel comfortable and satisfied.



Size: W1590 \times D800 \times H724mm

Weight: 61kg Capacity: 200L Body: acrylic













プロダクトデザイナー **倉本 仁** Jin Kuramoto

The high-back type of bathtub "Ofree" was shaped with product designer Hitoshi Kuramoto.

Ofree Pillow

System-Bath

A soft form that frees your vision and body.

Pillow type has a generous curved form that makes you want to touch it. The gently sloping headrest provides moderate support for both head and body. There is no rise as in the high-back type. It is recommended for those who want to refresh themselves with a feeling of openness. The headrest is not raised as in the high-back type. Enjoy a superb moment when both your vision and body are free!







Size: W1600 x D900 x H635mm

Weight: 36kg Capacity: 195L Body: Acrylic

(Only the outside has a matte finish) Legs: Adjustable height with adjuster

(approximately 10mm) [Country of origin] China





A seamless fluffy texture is reproduced

Quadro Slim

Door

Glass partitions of high quality design

"Quadro Slim" is an extension of the ancient Japanese sliding door culture. The minimalist design with a 16mm frame and glass inlay creates a connection between spaces and creates a quality atmosphere of unobstructed space.











Two frame colors, black and white, and four glass colors, clear, white, bronze, and gray, are available.

Quadro Slim

It functions as a partition that keeps a delicate sense of distance as if there is a "fusuma" in the same space.

The minimalist design with glass inlaid in a 16mm frame creates a connection to the space and creates a high-quality atmosphere with nothing to shield.










Unparalleled high-end luxury fittings expand the possibilities of space production



Noppo

Door

made in Japan


The 2400 mm height of the fittings

The "NOPPO" boasts a height that reaches up to the ceiling, a color range that can be coordinated with sanwacompany's storage and other products, and an abundance of item variations.

The new addition of a slim frame that gives a more minimalist impression and an in-wall sliding door that fits neatly even when left open have improved the ability to respond to spatial design needs.







Noppo







Mr.DELICATO

System storage

made in Japan



Mr.DELICATO



Aluminum shelfIt is a shelf board with a sharp design that eliminates unnecessary lines to the limit.



Aluminum cabinet, available in 3 types: drawer/single-sided flap/double-sided flap.

The acrylic panel on the door creates a stylish space.



Aluminum pole 3 different heights of 2350/2550/2700mm according to application. *Two types of partitions are available.



Pipe hanger
A pipe hanger made of the same material as the aluminum pole creates a closet with a sense of unity.

| Size | Ceiling height: 2350/2550/2700mm, standard width for each part: 800/1200mm |
|--|---|
| Material | |
| Aluminum Pole | Aluminum anodized aluminum extruded material (silver), leg adjuster type, metal fittings made by UNIQLO, resin cover (silver) |
| Aluminum Shelf | Aluminum alumite extrusion material (two-part integrated type), Fixing bracket: UNIQLO (silver) |
| Aluminum cabinet Drawer Type | Aluminum anodized aluminum extrusion (silver), 1 drawer rail, wooden bottom plate |
| Aluminum cabinet Single-sided flap type | Aluminum anodized aluminum extrusion (silver), downstay fittings, 1 shelf included |
| Aluminum cabinet Double-sided flap type | Aluminum anodized aluminum extrusion (silver), downstay fittings, 1 shelf included |
| Pipe hanger | Aluminum anodized extruded material (silver) |

Pittala

Custom-made storage

made in Japan

"Store" and "Decorate", the storage you envision. Perfectly realized in an ideal shape



Floating wall storage for "attractive storage"

Pittala








A single shelf that can be neatly displayed

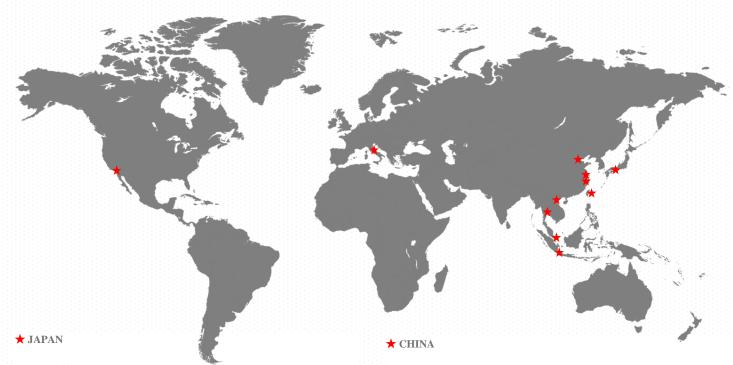
Pittana

Custom-made shelves

made in Japan



The design is such that only one thin plate emerges. Also recommended in combination with Pittala!



Head Office

sanwacompany ltd.

Address:

19-19-21F, Chayamachi Kita-Ku, Osaka, 530-0013, Japan

Website: https://info.sanwacompany.co.jp/en/

Mail: global@sanwacompany.co.jp

★ INDONESIA

Distributor

PT.HOU-TECH TRADING

Tel: +62 813 3456 7412

Address: RUKAN GOLF ISLAND BLOK I

NO.2 Jalan Pulau Maju Besama Pantai, Indah Kapuk Penjaringan,

Jakarta Utama, DKI Jakarta 14470 Mail: saktyrajasa@gmail.com

★ TAIWAN

Distributor

Watanabe Pipe Taiwan Co., LTD

Address

7F.-4, No.141, Sec. 1, Keelung Rd., Xinyi Dist., Taipei City,

Tel: +886 2 2768 2929

Distributor

You Hing International Co., Ltd.

Address

No. 3, Daan Road, Shulin District, New Taipei City

Tel: +886 915156507

★ THAILAND

Distributor

The Selective Company Ltd.

Address:

<office> 637/1 Promphan 1 Building, 4th Floor (406-407), Lat Phrao

Road, Chom Phon, Chatuchak, Bangkok 10900

<showroom> 1035 (room714 B building) Phloen Chit Rd, Lumphini,

Pathum Wan, Bangkok 10330

Tel: +66 0 9 5662 9239

Website: https://www.the-selective.co/ Mail: info.theselective@gmail.com

Distributor

Hangzhou Sanwu Decoration Technology Ltd.

Address: <showroom>

Room1104, Bosheng Building, 1912 Binxing Road,

Binjiang District Hangzhou, CHINA

Tel: +86 4006358135

Shanghai Sanwu Architectural Design Co., Ltd.

Address: <showroom>

No.1108, Zhenbei Road, Putuo District, Shanghai, China Red Star Macalline, South Building-B8218

Tel: +86 13917732013

Ningbo Xiyun Technology Co., Ltd.

Address: <showroom>

1st Floor, Fuyue City, Nanmen Street, Haishu District, Ningbo City

Tel: +86 15869360809

★ USA

Branch

sanwacompany USA Inc.

Address

21221 S Western Ave UNIT 215, Torrance, CA 90501

Mail: global@sanwacompany.co.jp

Distributor

NIKKA U.S.A. CORP.

Address: <showroom>

18541 Hawthorne Blvd. Torrance, CA 90501

Tel: +1 310 616-5211

★ SINGAPORE

Distributor

Retro Colony Pte Ltd.

Address:

<showroom> 2rd Floor, 19 Niven Road Singapore 228366

Tel:+65 6259 2609

Website: https://www.retrocolony.com/

Mail: sales@retrocolony.com



